



Cardiff MRCS OSCE: Clinical Examination & Communication Skills

This intensive one-day revision course covered the clinical examination and communication components of the MRCS Part B exam with special emphasis on clinical consultation skills.

The course aimed to consolidate the trainee's understanding of the clinical consultation skills component of the exam, and aid the trainee's ability to perform clinical examinations efficiently by present the findings to the examiner in a systematic yet concise manner.

The forenoon session covered all important clinical examinations that are tested in the exam and the afternoon session was dedicated to communication skills workstations, structured interviews and practical skills. Eight patient-centred clinical scenarios were used to reflect the situations experienced in everyday practice; as these were scenarios in line with what is commonly tested in the MRCS exam. A total of 34 candidates attended the course with their feedback collated in this document.

Course Information

Course date: 18th January 2015

Venue: Out-patient Department

University Hospital of Wales

Cardiff, UK

Attendance: 32 Delegates

Aimed at: Delegates looking to take

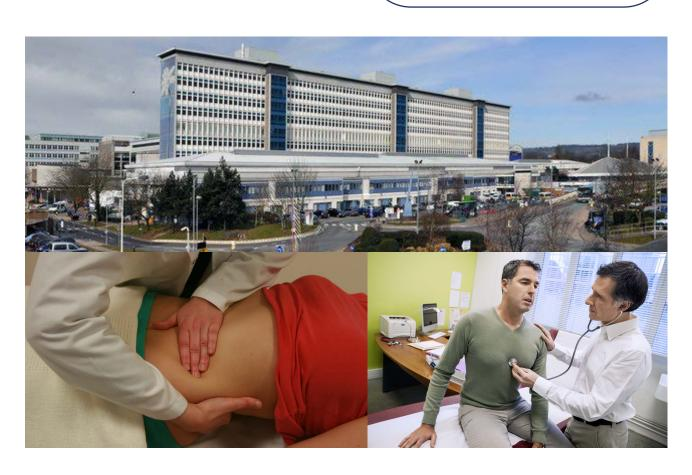
their membership to the Royal College of Surgeons

Part B exam.

Course fee: £190.00



Surgical trainees can apply to be sponsored by ASIT to receive a bursary to attend this course.



Course Programme

| 0840 - 0850 | Registration |
|-------------|---|
| 0850 - 0905 | Introduction & Grouping of Delegates |
| 0905 - 1300 | Delegates are divided into groups & rotated through eight clinical examinations of simulated patients, with a comfort break in-between: |
| | Examination of abdomen and abdominal organs Examination of iguana hernia / scrotal swelling Examination of varicose veins Examination of arterial system (peripheral artery disease) |

| 1100 - 1120 | Break for Refreshments |
|-------------|--|
| | Examination of neck/thyroid Examination of cranial nerves Examination of cardiorespiratory system Examination of hip & knee Examination of shoulder and back |

| 1300 - 1340 | Lunch |
|-------------|--|
| 1345 -1715 | Delegates are divided into groups & rotated through the seven Clinical Consultation Skills Sessions (Communication Skills): |
| | Information giving and information gathering Challenging situation/patient Difficult consultation Breaking bad news Explaining a diagnosis or discussing management options Consent in surgery Telephone communication |
| 1715 - 1730 | Summary, Feedback & End of Course |

Faculty List

Captain Simon Tallowin, MSc MRCSEd

General Duties Medical Officer Royal Army Medical Corps

Ms Tiffany Berrington MRCS

Neurosurgery ST2 Derriford Hospital

Mr Vishal Kumar

Trauma and Orthopaedics Glan Clwyd Hospital

Roop Tandon

Mr Waheeb Al-Azzani MRCSEd

CT1, University Hospital of Wales

Mr Kevin Conway, MB BCh, MRCSEd, AFRCS (I), FRCS (Gen Surg), MD

Consultant General/Vascular Surgeion Royal Glamorgan Hospital, Llantrisant

Mr Tom Combellack MBBCh MEng

Cardiothoracic Surgery ST2 University Hospital of Wales

Ms Ana Lopez-Marco

SpR Cardiothoracic Surgery Wales Deanery

Ms Lucy Satherley, BSc, MB Bch, MRCS

SpR in General Surgery All Wales Higher Surgical Training Programme

Mr Mike Rees, MB BCh, MRCS

Speciality Trainee in Surgery Royal Gwent Hospital, Newport

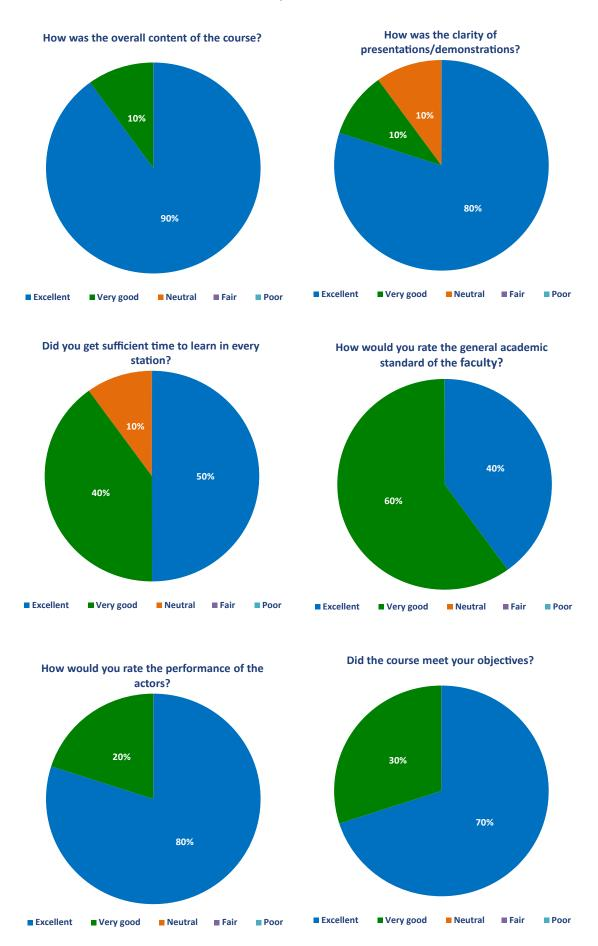
Ms Zaynab Jawad, MS (Cantab), MB BS, MRCS

SpR in General Surgery
All Wales Higher Surgical Training Programme

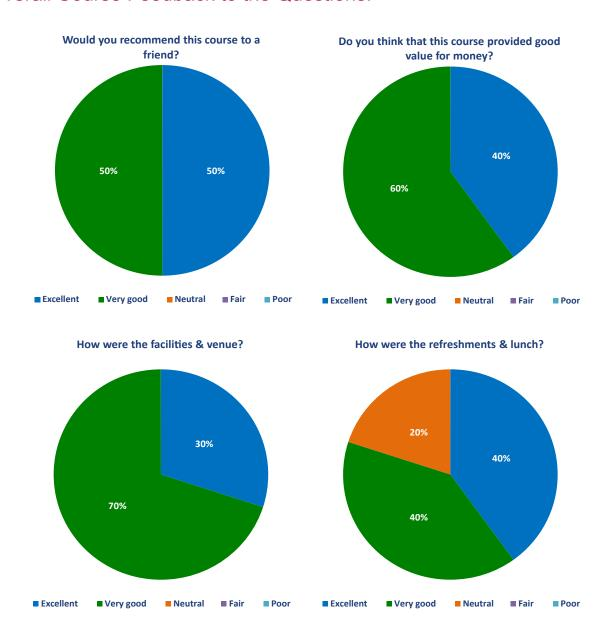
Mr Jason Seewoodhary MRCP (London)

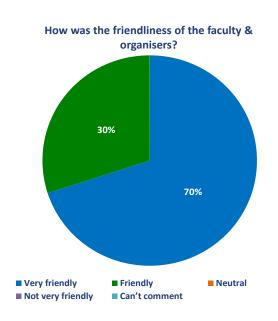
Specialist Registrar Internal Medicine Wales Deanery

Overall Course Feedback to the Questions:

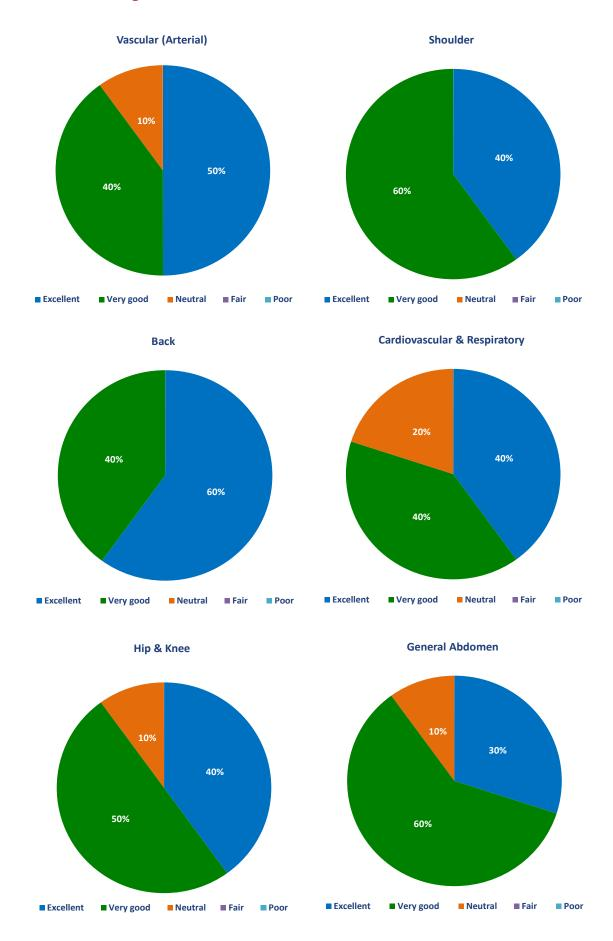


Overall Course Feedback to the Questions:

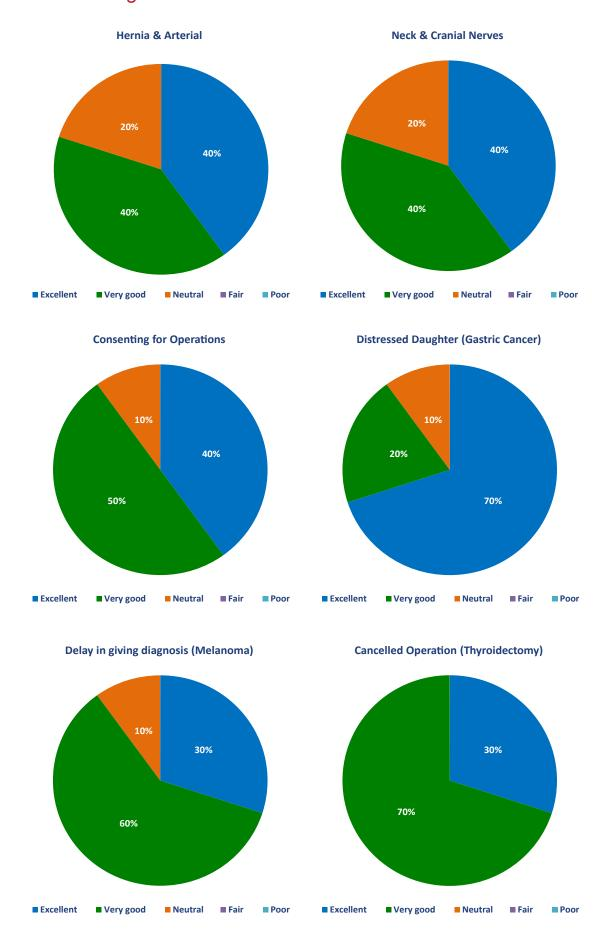




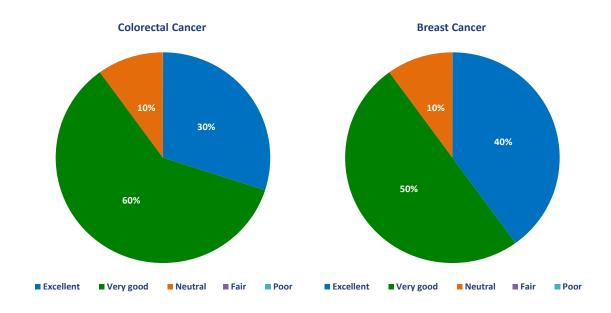
Overall Teaching Feedback for the Area of:

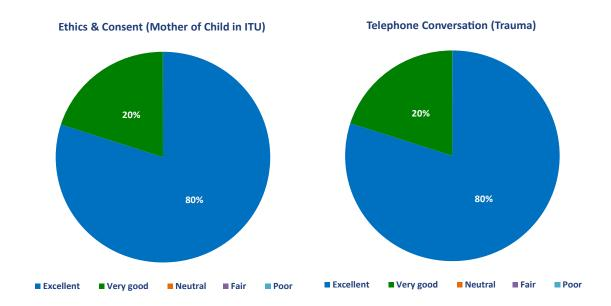


Overall Teaching Feedback for the Area of:



Overall Teaching Feedback for the Area of:





Individual Comments

| Great teaching and feedback. |
|---|
| Ms Amy Coates Epsom General Hospital, Epsom, UK |
| Very good! |
| Dr Prini Mahendran St George's Hospital, London, UK |
| Most of the scenarios were excellent. |
| Dr Mark Tan Queen Elizabeth Hospital, King's Lynn, UK |
| The organisation of the course was very good. The teaching could have been better if the demonstrators could plan how to organise these 30 mins to deliver the information effectively. |
| Mr Vishal Kumar Glan Clwyd District General Hospital, Rhyl, UK |
| Relevant towards exam. Most faculty were very approachable and knowledgeable. |
| Ms Sieu Ming Ng University Hospital of Wales, Cardiff, UK |
| Excellent. |
| Dr Yan Mei Goh Royal Blackburn Hospital, Blackburn, UK |
| Very good, better than I expected comparing to the courses I attended in the past. Pleased that I could attend this course. |
| Dr Tetyana Myronenko Withybush General Hospital, Haverfordwest, UK |
| Overall useful and covered the basics of each examination. It would have been useful to go over hand examination. |
| Dr Anuja Mitra |

Chelsea and Westminster Hospital, London, UK



Doctors Academy is an UK-based International Non-Profit Organisation comprising of doctors, dentists and scientists that undertakes a diverse range of educational activities globally. The aim of the Academy is to disseminate information and exchange medical knowledge between professionals from diverse backgrounds working in a variety of healthcare settings. This is achieved by the provision of a number of attendance courses, publishing house, online resources and international events/ competitions.

Courses (a selection):

Undergraduate:

- Final Year Medicine and Surgical Revision Courses
- Training the Clinical Anatomy Trainer
- Clinical Anatomy as Applied to Trauma and Emergency Medicine
- Surgical Anatomy of Important Operative Procedures
- Future Surgeons: Key Skills (RCSEd delivered)
- Structured Introduction to Surgical Skills

Postgraduate:

- MRCS Part A
- MRCEM Part A
- MRCS Part B OSCE
- DOHNS: Intensive Revision & OSCE
- Intercollegiate Basic Surgical Skills (RCSEd delivered)
- MRCP PACES Part 2
- FRCS (General Surgery) Exit Exam
- Cadaveric Ultrasound-Guided Musculoskeletal Intervention Course
- Ultrasound-Assisted Botulinum Toxin Injection for Neuromuscular Disorders
- Live Advanced Laparoscopic Colorectal Course



Forthcoming key events:

- International Medical Summer School Manchester, 1st - 5th August 2016
- International Academic and Research Conference Manchester, 6th August 2016
- World University Anatomy Challenge Manchester, 5th August 2016

Publications



publications.doctorsacademy.org

World Journal of Medical Education & Research

Peer-reviewed academic journal with ISSN.

No fee to view, read and download articles No subscription charges No submission fees No manuscript processing fee No publishing fee No cost to read, write or publish!

wjmer.co.uk

Online Revision Resources

DoctorExams consists of 1000s of questions with detailed explanations in MCQ, EMQ, SBA and SAQ formats. Questions are written by the Doctors Academy group of experienced clinicians and clinical academics, with mock exams and feedback on performance included to aid a candidate's focused revision of topics. Based on past exams, these questions are carefully crafted to suit the requirements of undergraduate students & postgraduate trainees undertaking relevant speciality exams.

Resources for:

- Medical Students

- General Surgery Exams

- Dental Students

- Plastic Surgery Exams

- International Entrance Exams

- DOHNS Exams

- MRCS Exams

www.doctorexams.co.uk

www.doctorsacademy.org